

ET NTER IN LARMAN




BAN BAN BAN DA

This game is licensed by Nintendo for play on the [Nintendo) ENTERTAINMENT SYSTEM'

Dragon Power is a trademark of Bandai America, Inc. © 1987 Bandai America, Inc.

Bandai is a registered trademark of Bandai America, Inc.

Nintendo and Nintendo Entertainment System are Trademarks of Nintendo of America Inc.



1. OBJECT OF THE GAME/GAME DESCRIPTION This incredible story starts from a place deep inside the mountains, several thousand miles away from the city. Goku and Nora are on a mission to find seven crystal balls. Their trip is filled with adventure, action and thrills! They go through a desert, into caves, and battle monsters. But with the seven crystal balls in their possession, one wish they want will be granted to them by the Dragon Emperor. We wish them good luck!

Please read this Instruction Booklet carefully to ensure proper handling of your new game. Save the Booklet for future reference.

PRECAUTIONS

- 1. Turn off the power when inserting or removing Game Pak.
- so may damage the game.
- 4. Do not clean with benzene, paint thinner, alcohol or other such solvents.


Note: In the interest of product improvement, Nintendo Entertainment System specifications and design are subject to change without prior notice. This game has been programmed to take advantage of the full screen. Some older models have rounded screens and may block out a portion of the image.

CONTENTS:

. Game description

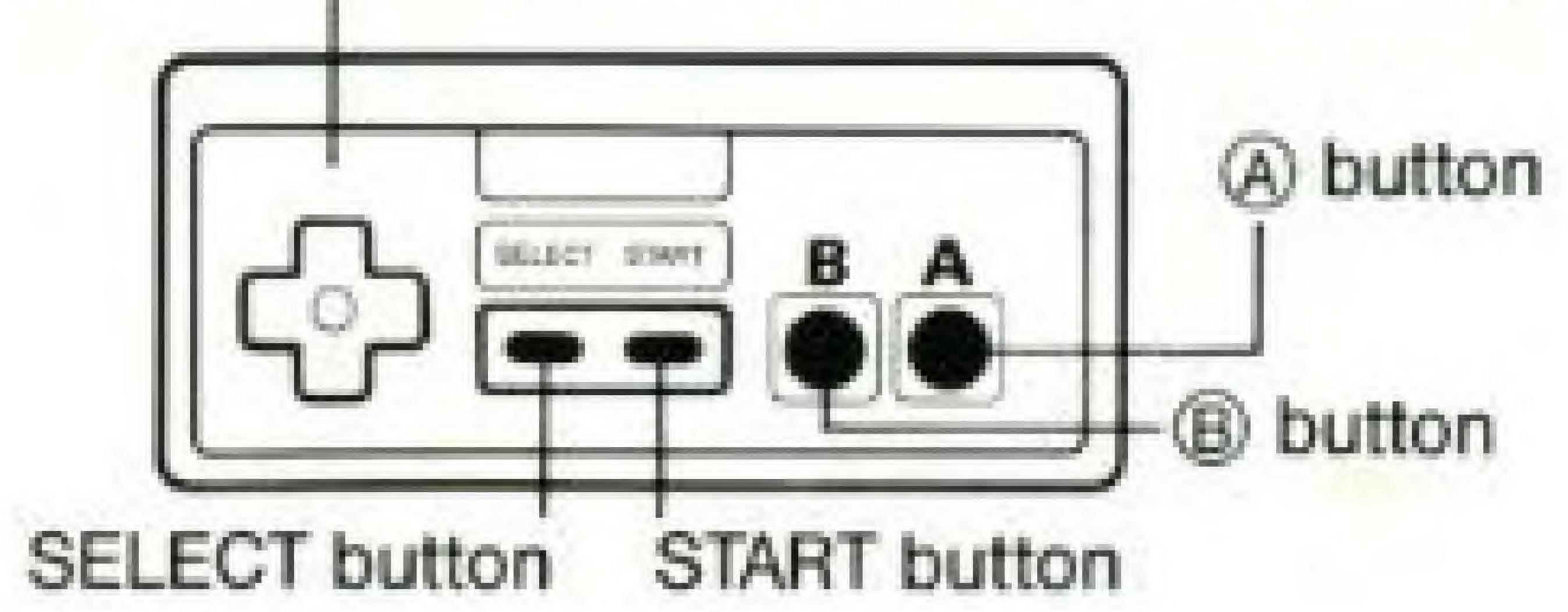
2. How to operate the controller

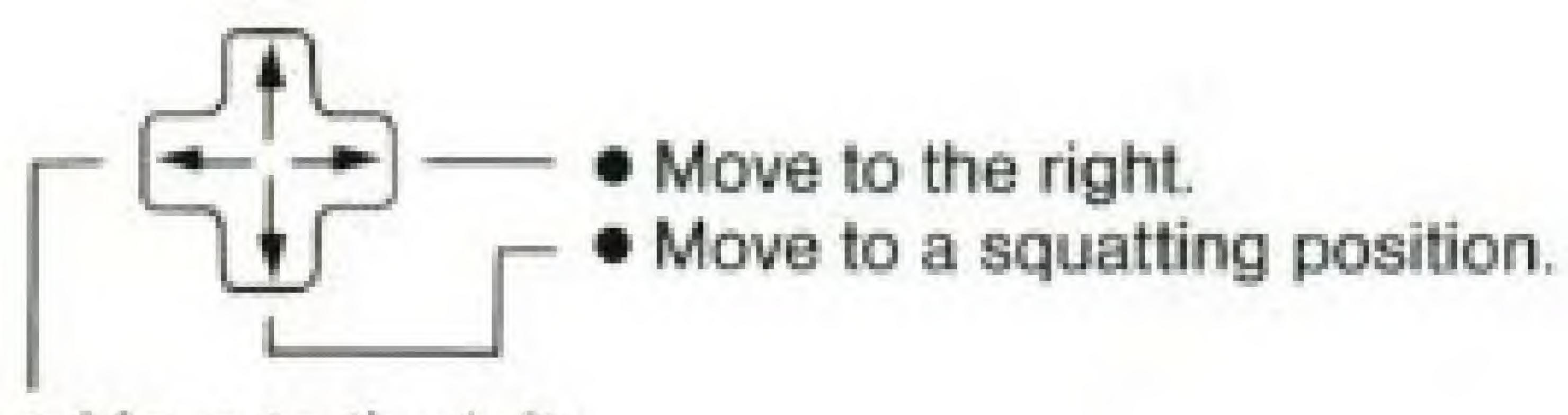
2. This is a high precision game. It should not be stored in places that are very hot or very cold. Never hit or drop it. Do not take it apart. 3. Avoid touching the connectors, do not get them wet or dirty. Doing



2. NAMES OF CONTROLLER PARTS AND OPERATING INSTRUCTIONS This game is only a 1 Player Game.

CONTROL PAD Use to control Goku's movements.





Move to the left.

button.							Use to make At the Trave you can thr against the
button.	F				Ţ		Use to make carrying the by pressing

A button and
 B button. Use for Wind Wave (After Goku gets Wind Wave, if you keep pressing the
 B button, Goku will make Wind Wave pause. At that time, if you press
 button, you can eject Wind Wave).

At the Fighting Scene, you can control Goku as follows: + button and
button. While squatting, if you press
button, Goku will punch downward. A button and
button. While jumping, if you press
button, Goku will kick.

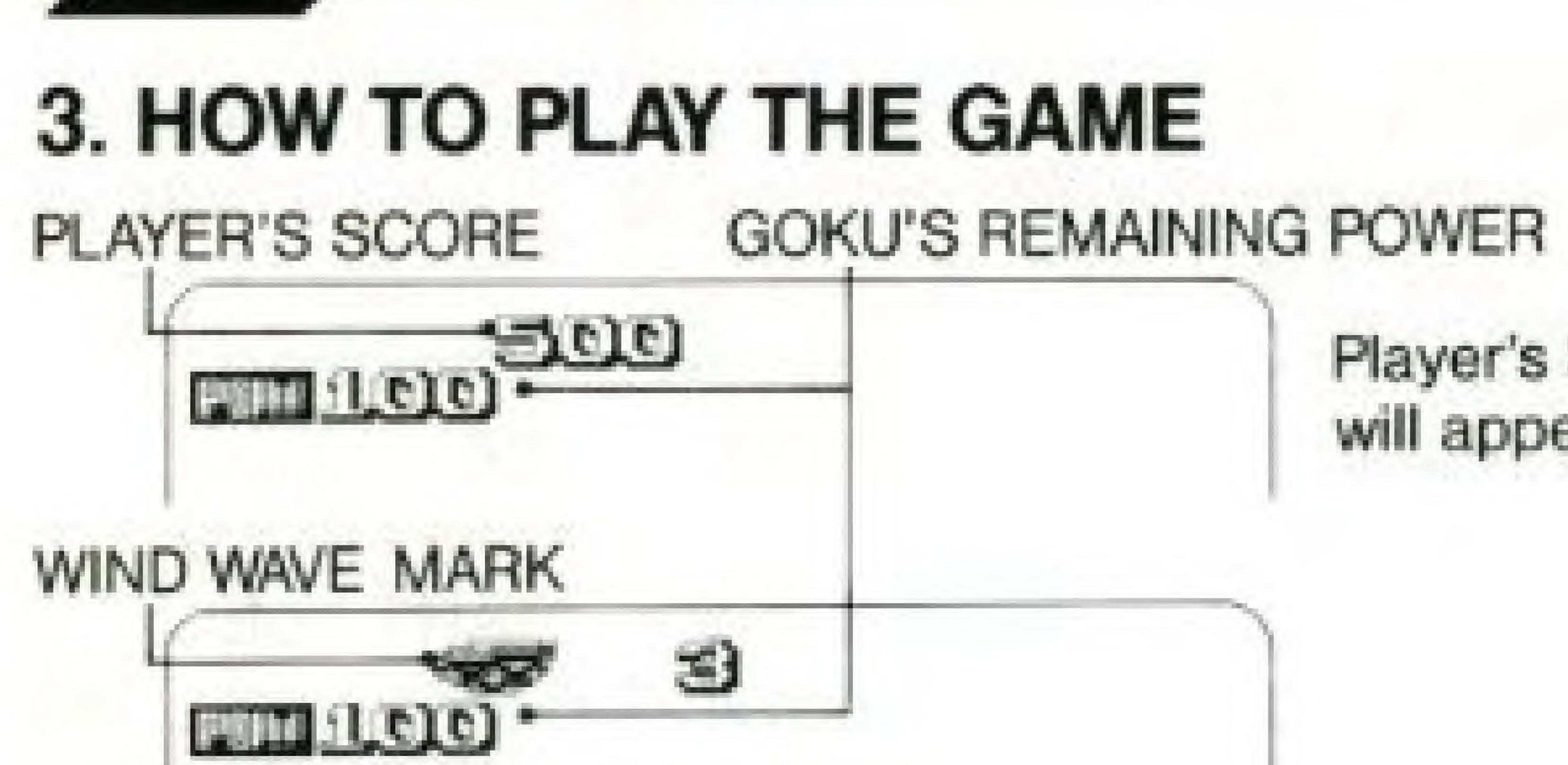
ke Goku jump up or down. eling or Mysterious Secret Scene, row Goku by making him jump e flying enemy.

ke Goku punch (When Goku is le Magic Pole, you can use the Pole g this button).


SELECT button

At the Title Scene, make it to the Continue Mode by pressing this button. Then, if you press the START button, you can start from the first scene of the game you finished.
Press this button to start a game.
If you wish to stop or interrupt play in the middle of a game, press the START button.
The pause tone will sound, and the game will stop. Press the START button again when you wish to continue playing. The game will continue from where you left off.

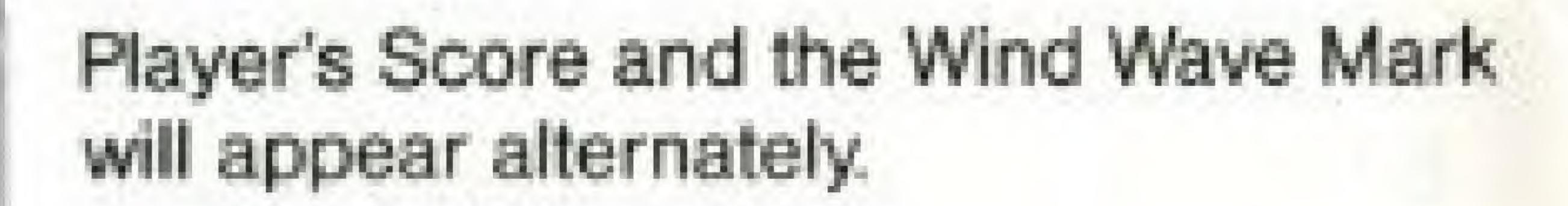
Note: After Stage 7, the game goes back to the first scene of Stage 7 when you use the Continue Mode.




GAME'S COMPONENTS



Story 1-Goku and Friends (Stage 1-Stage 6) Goku and friends are on a big mission to find and secure seven crystal balls. During this thrilling adventure, they meet Nora and Pudgy.



This is a great adventure game which is divided into two main stories.



balls.

At the end of Story 1 and Story 2, the Dragon Emperor appears and grants Goku and Nora their wish.

The object of this game is to collect seven crystal balls. But Goku, in order to continue his long, adventurous trip, has to replenish his power by eating food, or to strengthen himself by using weapons. These food items, and other items that he can use to strengthen himself are sometimes in the enemy's hands, or hidden in secret places.

Story 2-Mysterious Army's General Attack (Stage 7-Stage 10)

Goku's quest for the seven crystal balls begins again. There is a mysterious army blocking Goku's mission to find the crystal

Bonus Characters—1




CAPSULE-When touched by Goku it explodes and items come out from inside.



QUESTION MARK-Value: 100-1000 points.

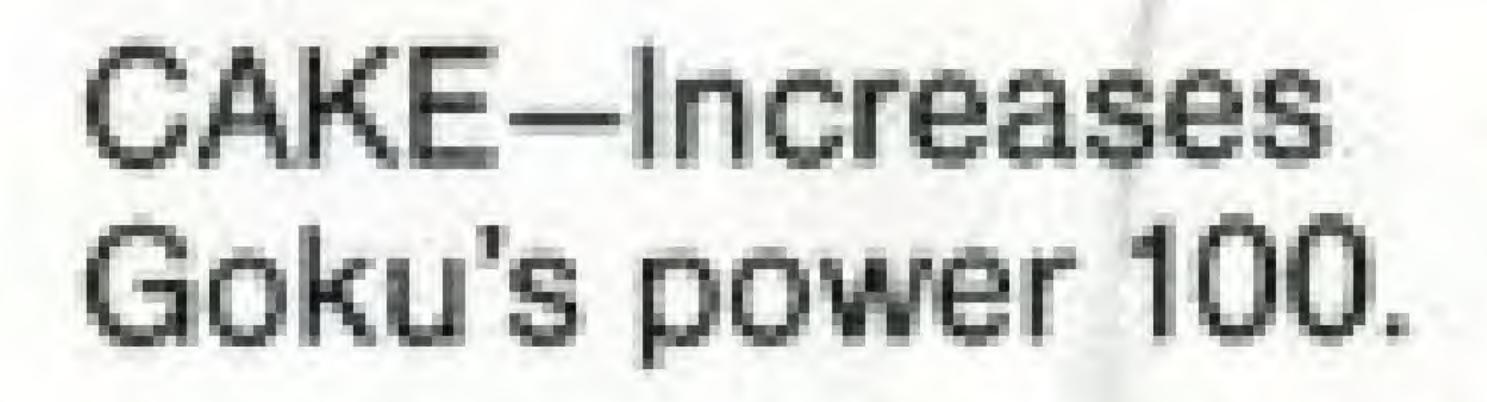




DRUMSTICK Increases Goku's power 20.

SANDWICH-Goku can run faster for a limited time. Value: 500 points.






MAGIC POLE-Goku can use the magic pole. Value: 200 points.



WIND WAVE-Goku can use these Wind Waves, Value: 500 points.




Special Magic Pole (Red)-Goku can use the special Magic Pole for a limited time. Value: 1000 points.




Hello! I'm the Turtle Hermit. I'll teach you the secret techniques of "Dragon Power."

Bonus Characters—2



Super Wind Wave Mark (Red)-Goku can use Super Wind Wave. Value: 2000 points.



Special Magic Pole (Green)-Goku can use the extended Be Special Magic Pole for a limited time. Value: 2000 points.



Thunder Wave Mark (Green)-Goku can use Thunder Wave. Value: 5000 points.

*Goku level of power is 100 at the start of the game, but as time passes, he gradually loses power.


This game consists of four different scenes.

TRAVELING SCENE

Goku travels to many different places looking for the crystal balls. On his journey he experiences many adventures. Goku has to try to get the least amount of damage from the enemy and to maintain his power damage from the enemy, and to maintain his power.

2. MYSTERIOUS SECRET SCENE Somewhere in the Traveling Scene, there are secret passes, a Treasure House which contains various items, or the enemy's retreat.


- **3. COMIC BOOK STYLE TALKING SCENE** helpful hints.
- 4. ACTION-PACKED FIGHTING SCENE them are just waiting for him, and setting up vicious traps.



While Goku is traveling, he has many conversations with Nora, Pudgy and other people who provide him with very important information. Listen carefully to these conversations, since they contain some very

Goku fights desperately against the evil enemy characters. Many of

SECRET TECHNIQUES Make sure that Goku finds the capsules.



5 Inside the capsules there are power foods which increase Goku's power. There are also other items such as Magic Poles and Wind Waves that assist him during his travels. But be careful! The capsules sometimes contain enemies also.

2. Try to keep Goku's power level up. Goku's power level is very important. At the start of the game, Goku's power level is 100, but as he gets hungry, or when he fights the enemy he gradually loses his power. When Goku eats a drumstick he gains power worth 20 points, while the cake is worth 100 points. The maximum power that Goku can get is 150.

3. Smash the boulders.

During Section 1 entitled the "Turtle Hermit," Goku can not move forward because there is a large boulder blocking his way. If Goku keeps striking at the boulder, he should be able to smash it and may find something there.

4. Use Wind Waves carefully.




Wind Waves are very powerful weapons. The Turtle Hermit and Goku are the only ones who can use this technique. Make sure that Wind Wave is used only when this special technique can conquer the enemy. Remember, only Wind Waves can extinguish fires! Super Wind Wave, which is the powered up version of Wind Wave, enables you to shoot three Wind Waves in rapid succession. (With Super Wind Wave the following symbol will appear in the upper left hand corner of the screen:

5. Magic Pole.

This is the weapon which has two times more strength or power of destruction than the punch. The Magic Pole ena-bles Goku to hit enemies that are further away, making it easier for Goku to beat them.

6. Sandwich.



By eating a sandwich, Goku can run much faster for a limited time.

7. Swift Cloud.



By riding on Swift Cloud, Goku can fly over to nearly the end of the scene. Try to find Swift Cloud when it appears suddenly on the Capsule Roulette.


8. King Minos' Trap.

In Section 6, "King Minos," during the action-packed fighting scene which is King Minos' trap, if Goku walks on top of the flame, he'll lose power rapidly, and his movements slow down! Be careful!

9. Pudgy.

In Section 2, "Pudgy," Goku has to find Pudgy who was transformed to a village girl. Since Goku cannot identify a boy or a girl, he has to attack everyone with a ? on their faces. Some people run away screaming, while others run after Goku.

10. Keys are very important.



Keys play a very important part in Goku's adventure. For example, in Section 2, "Pudgy," Goku has to make sure that he picks up all the keys that Pudgy has dropped, or

he'll have trouble later. Therefor, you have to make sure that as many keys as possible are picked up.

11. Run after the Rabbit Gang.




of the carrots as hostage. Even if Goku gets the four carrots,

In Section 5, "Rabbit Gang," the Rabbit Gang has transformed Nora into carrots, and they've run away with one if he's missing the fifth carrot, he can't do anything to help Nora. Don't lose sight of the Rabbit Gang. But be careful, because if Goku touches a Rabbit Gang, he will turn into a carrot!

12. Hidden Caves.

There are sometimes hidden caves where rocks or trees are not aligned, or in some cases, in houses. Inside of these caves are capsules that contain weapons or power that will help Goku. But if Goku travels further on, there won't be any hidden of childen caves in some scenes.

By using these secret techniques, I hope you can collect the seven crystal balls which will enable you to call



the Dragon Emperor. There are a lot of hardships awaiting you. Good luck!

SECRET OF THE DRAGON If Goku collects all seven crystal balls, the Dragon Emperor appears to grant him whatever wish he wants. Well, what kind of wish can he get?

BEWARE! THE FOLLOWING ARE DEADLY. 1. When Goku loses all of his power. Falling into holes, etc. during the action-packed fighting scene. (The game ends if you make one of the above mistakes.)

- Note When Goku enters caves or houses, you have to stand right in front of the at all.
 - horizontal.
 - get new weapons at each new stage.
 - them whenever they appear.

entrance, otherwise you can't enter. There are times when Goku can't enter

When you want to go back, you can only go back in two moves vertical and

Power of Magic Pole will disappear at the end of each stage, so Goku has to

Keys and crystal balls are sometimes hidden in blocks or vases, so try to punch

COMPLIANCE WITH FCC REGULATIONS

This equipment generates and uses radio frequency energy and if not installed and used properly, that is, in strict accordance with the manufacturer's instructions, may cause interference to radio and television reception. It has been type tested and found to comply with the limits for a Class B computing device in accordance with the specifications in Subpart J of Part 15 of FCC Rules, which are designed to provide reasonable protection against such interference in a residential installation. However, there is no guarantee that interference will not occur in a particular installation. If this equipment does cause interference to radio or television reception, which can be determined by turning the equipment off and on, the user is encouraged to try to correct the interference by one or more of the following measures:

- Reorient the receiving antenna
- Relocate the NES with respect to the receiver
- Move the NES away from the receiver
- Plug the NES into a different outlet so that computer and receiver are on different circuits

If necessary, the user should consult the dealer or an experienced radio/television technician for additional suggestions. The user may find the following booklet prepared by the Federal Communications Commission helpful:

How to Identify and Resolve Radio-TV Interference Problems. This booklet is available from the U.S. Government Printing Office, Washington, D.C. 20402, Stock No. 004-000-00345-4.

90-DAY LIMITED WARRANTY

90-DAY LIMITED WARHANTY:

Bandal America, Inc. ("Bandal") warrants to the original consumerpurchaser that this Game Pak ("PAK") (not including Game Pak. Accessories or Robot Accessories) shall be free from defects in material and workmaniship for a period of 90 days from date of putchase. If a detect covered by this warranty occurs during this 90-day. warranty period. Bandai will repair or replace the PAK, at its option. thee of change.

To neceive this warranty service:

1. DO NOT return your detective Game Pak to the retailer.

- 2. Notify the Bandai Consumer Service Department of the problem. requiring warranty service by calling: 1-213-926-0947. Our Consumer Service Department is in operation from 9:00 A.M. to 5:00 P.M. Facilie Standard Time, Monday through Friday.
- 3. If the Bandai service technician is unable to solve the problem by phone, he will provide you with a Return Authorization number. Samply record this number on the outside packaging of your defectwo PAK, and return your PAK treight prepaid, at your risk of dateage, together with your sales slip or similar proof-of-purchase within the 90-day warranty paned for

Bancial America, Inc. Consumer Service Department 12951 East 155th Street Certics, CA 90701

This warranty shall not apply if the PAK has been damaged by negligence, accident, unreasonable use, modification, tempering, or by other causes unrelated to detective materials or workmanship.

REPARS AFTER EXPIRATION OF WARRANTY.

If the PAK develops a problem after the 90-day warranty period, you may contact the Bandai Consumer Service Department at the phone. number noted. If the Bandai service technician is unable to solve the problem by phone, he may provide you with a Return Authoritation number. You may then record this number on the outside packaging of the defective PAK and return the defective PAK treight prepaid to Bandai, enclosing a check or money order for \$10.00 payable to Bandai America, Inc. Bandai will, at its option, subject to the conditions above, repair the PAK or replace it with a new or repaired PAK. If replacement PAKS are not available, the detective PAK, will be returned and the \$10,00 payment retunded.

MARGANTY LIMITATIONS:

ANY APPLICABLE IMPLIED WARRANTIES, INCLUDING WARRAN-TIES OF MERCHANTABILITY AND FITNESS FOR A PARTICULAR FURPOSE, ARE HEREBY UMITED TO NINETY DAYS FROM THE DATE. OF FURCHASE AND ARE SUBJECT TO THE CONDITIONS SET FORTH REFEIRLIN NO EVENT SHALL BANDA BE LIABLE FOR CON-SECUENTIAL OR INCIDENTAL DAMAGES RESULTING FROM THE BREACH OF ANY EXPRESS OR MPLIED WARRANTES.

The provisions of this warranty are valid in the United States only. Some states do not allow imitations on how long an implied warranty. lasts or exclusion of consequential or incidental damages, so the above limitations and exclusion may not apply to you. This warranty gives you specific legal rights, and you may also have other rights. which wary from state to state.